AQRP Monthly Technical Report

PROJECT TITLE	Update and evaluation of model algorithms needed to predict particulate matter from isoprene	PROJECT #	14-003
PROJECT PARTICIPANTS	UNC-CH	DATE SUBMITTED	9/8/2014
REPORTING PERIOD	From: August 1, 2014 To: August 30, 2014	REPORT #	3

A Financial Status Report (FSR) and Invoice will be submitted separately from each of the Project Participants reflecting charges for this Reporting Period. I understand that the FSR and Invoice are due to the AQRP by the 15th of the month following the reporting period shown above.

Detailed Accomplishments by Task

1. Integration of Gas-Phase Epoxide Formation and Subsequent SOA Formation into UNC MORPHO Box Model

Preliminary Analysis

This month we have completed our analysis of the gas phase simulations using the SAPRAC07TC chemical mechanism of our chamber experiments. We have analyzed these results and in the process of writing up results for submission to peer review journal.

We have continued our implementation of the multiphase chemistry of isoprene-derived epoxides. In the past month we continue to refine the box model, which simulates the uptake of gaseous IEPOX onto an aerosol of variable acidity, temperature, and relative humidity. These refinements have been evaluated using test experiments.

We have also made a list of essential measurements shown below in Table 1.

Table 1. Model Inputs to be measured from Indoor Smog Chamber Experiments

Variable	Description	Purpose	Instrumentation at UNC to Measure Variable	
		Equations for calculating	Scanning Mobility	
rp	particle radius	change in [IEPOX _{gas}] or	Particle Sizer (SMPS)	
P		[MAE _{nas}] for each time step	(TSI, Inc.) ^a	
		Equation for heterogeneous		
A	particle surface area	uptake rate constant (k _{het}) for	SMPS ^a	
	-	IEPOX and MAE		
		Equations for mean		
т		molecular speed of epoxides,		
	temperature	uptake coefficient (g), and	Vaisala T recorder ^a	
		calcualting aeosol acidity		
		using ISOROPIA		
RH	relative humidity	Input to ISOROPIA	Viasala RH recorder*	
total SO42-	inorganic sulfate in form of		Ion Chromatography	
	sulfate or bisulfate	Input to ISOROPIA	$(IC)^{b}$	
total NO ₃	inorganic nitrate	Input to ISOROPIA	IC ^b	
total NH₄*	inorganic ammonium	Input to ISOROPIA	IC ^b	
Na⁺, K⁺, Mg²⁺,	other inorganic ions	Input to ISOROPIA	IC ^b	
Ca ²⁺ CI ⁻	ettiel merganie lene	input to lo of tor int	Chemical Ionization	
[Epoxide _{gas}]	concentration of IEPOX or MAE in gas phase	Equations for calculating	High-Resolution Time of-Flight Mass	
			Spectrometry	
		change in [Epoxide _{gas}] for	, ,	
	all and a standard from the standard standard standard standard standard standard standard standard standard st	each time step	(HRToF-CIMS) ^c	
A/- II 1	characterization of aerosol	Used to correct for losses of	HRToF-CIMS and	
Wall loss	and isoprene-derived epoxide wall losses	epoxides and seed aerosol to surfaces of chamber wall	SMPS ^d	

^bDescribed in detail in Lund et al. (2013, Inhal. Toxic.)

^oDescribed in detail in Bertram et al. (2013, 111, AMT)

^dDescribed in detail in Lin et al. (2012, ES&T) and Lin et al. (2013, PNAS)

Data Collected

We have generated simulations necessary for the gas phase evaluation of the SAPRAC07TC chemical mechanism. We have also generated QA data for the multiphase box model.

Identify Problems or Issues Encountered and Proposed Solutions or Adjustments

Some numerical stability issues in our calculations of model parameters that we solved.

Goals and Anticipated Issues for the Succeeding Reporting Period

We will continue to test the entire box model to verify that all portions are working together. We will use the QA code to model experiments listed in the table 2. We plan to compare the final measured concentrations of these aerosol species to the model using different proposed rate constants for the acid-catalyzed ring opening reactions.

Table 2. Indoor experiments to be conducted at UNC.

Expt. #		[Epoxide]		Initial Seed	RH	
	Epoxide	(ppb)	Seed Aerosol Type	Aerosol (µg/m ³)	(%)	T (°C)
1	IEPOX	300	(NH ₄) ₂ SO ₄	~20-30	~50-60	~20-25
2		300	$(NH_4)_2SO_4 + H_2SO_4$	~20-30	~50-60	~20-25
3	MAE	300	$(NH_4)_2SO_4$	~20-30	~50-60	~20-25
4		300	$(NH_4)_2SO_4 + H_2SO_4$	~20-30	~50-60	~20-25
5	none		$(NH_4)_2SO_4$	~20-30	~50-60	~20-25
6	none		$(NH_4)_2SO_4 + H_2SO_4$	~20-30	~50-60	~20-25
7	IEPOX	300	none	none	~50-60	~20-25
8	MAE	300	none	none	~50-60	~20-25

•

0.6 M (NH4)2SO4 + 0.6 M H2SO4

Detailed Analysis of the Progress of the Task Order to Date

We are finishing the development of the box model needed for the rest of the project. This task is progressing as expected.

Detailed Accomplishments by Task

2. Synthesis of Isoprene-derived Epoxides and Known SOA Tracers

Preliminary Analysis

We have completed synthesis of our 2-methylglyceric acid and 2-methyltetrol standards as shown in Figure 1.

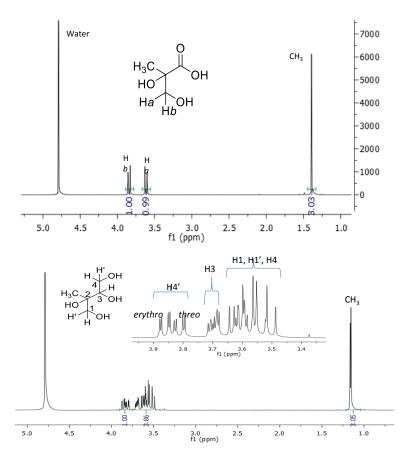


Figure 1. 1H NMR data of our (a) synthesized 2-methylglyceric acid standard and (b) 1H NMR data of our racemic standard of the 2-methyltetrols (i.e., 2-methylerythritol and 2-methylthreitol).

We have also generated GC/MS data for these two standards as shown in Figure 2.

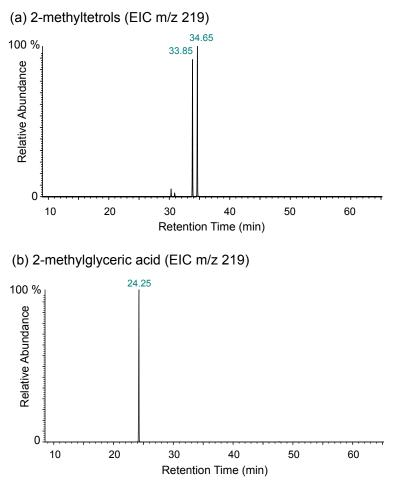


Figure 2. GC/MS data of (a) 2-methltetrols and (b) 2-methylglyceric acid.

Both the 1H NMR and GC/MS data show that these compounds are synthesized in very high purity (> 99%). We will use these next for calibration of GC/MS for quantification of SOA that we will generate in our indoor chamber. We have now completed all of our synthesis products except for the organosulfate derivatives of 2-methyltetrols and 2-methylglyceric acid.

Data Collected

From the original proposal we have completed Scheme 1 and 2.

Identify Problems or Issues Encountered and Proposed Solutions or Adjustments None

Goals and Anticipated Issues for the Succeeding Reporting Period

We will continue to work on synthesizing Schemes 3 and 4 from the original proposal.

Detailed Analysis of the Progress of the Task Order to Date

Given the synthesis protocol in timing we are confident this task being completed in time for our experiments.

Detailed Accomplishments by Task

3. Indoor Chamber Experiments Generating SOA Formation Directly from Isoprene-Derived Epoxides

Preliminary Analysis

Our experimental plan is listed in Table 2. Each experiment shown in the table will be done in triplicate. In the past month we have completed 1 run each for experiments 7 and 8 listed in Table 2. The purpose of these experiments is to characterize the wall loss of gas-phase IEPOX and MAE inside our 10-m3 chamber. Figure 3 shows the measured wall loss of trans-beta-IEPOX. This was done at 50% RH under dark conditions without the presence of seed aerosol.

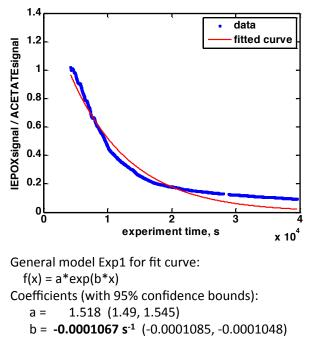


Figure 3. Characterization of Trans-b-IEPOX Wall Loss in UNC 10-m3 Indoor Smog Chamber at ~ 50% RH.

These wall loss experiments will help us account for wall losses of gaseous isoprene-derived epoxides in our box modeling of the SOA production.

Data Collected

We have collected data for experiments 7 and 8 in table 2.

Identify Problems or Issues Encountered and Proposed Solutions or Adjustments $N\!/\!A$

Goals and Anticipated Issues for the Succeeding Reporting Period

We expect the next 2-3 months will yield enough experimental data to evaluate by the model. These will include repeating the wall-loss experiments (including for IEPOX and MAE), as well as experiments outlined in Table 2.

Detailed Analysis of the Progress of the Task Order to Date

We are currently on schedule to complete this task in time allocated.

Detailed Accomplishments by Task

4. Modeling of Isoprene-derived SOA Formation From Environmental Simulation Chambers

Preliminary Analysis N/A

Data Collected N/A

Identify Problems or Issues Encountered and Proposed Solutions or Adjustments $N\!/\!A$

Goals and Anticipated Issues for the Succeeding Reporting Period $N\!/\!A$

Detailed Analysis of the Progress of the Task Order to Date $N\!/\!A$

Submitted to AQRP by: William Vizuete

Principal Investigator: